# Development Industry Session

November 17, 2023



## **Agenda**

- 9:00am Networking
- 9:30am- Welcome and Introductions- Brandon Sloan
- 9:35-9:50am- Economic Development Update & Discussion John Regan
- 9:50-10:10am- Building Department Update & Discussion Fritz Enzlin
- 10:10-10:30am- Planning Department Update & Discussion Mohammad Alam / Nicole Goodbrand
- 10:30-10:45am- Development Engineering Update & Discussion Tim Dickhout
- 10:45- 11:00am- Industry Update & Discussion Sam Bunting
- 11:00-11:30am Buffer Time, Open Chat, Closing Remarks, Networking





norfolkcounty.ca



## Strategic Plan – Key Priorities

Goal 1



Retention and expansion for existing businesses

Goal 2



Work with local partners and business to attract people, investment, labour, amenities, and housing.

Goal 3



Successful local economy and labour force.

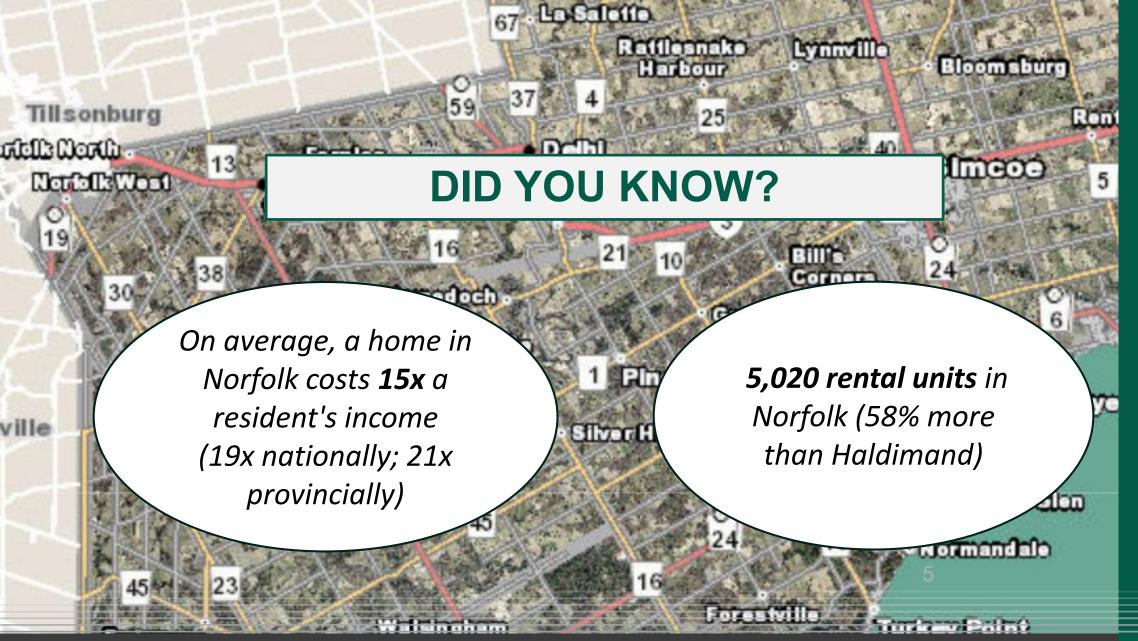
Goal 4



Connect

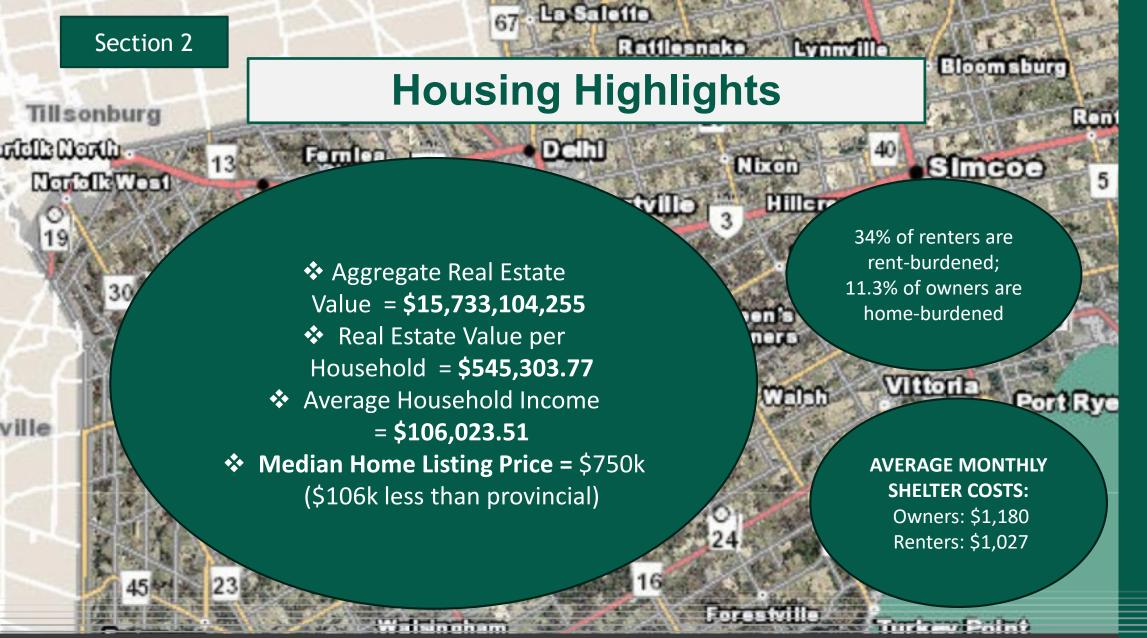
Facilitate connections within the community to transit, business clusters, and business incubators through improved communication.











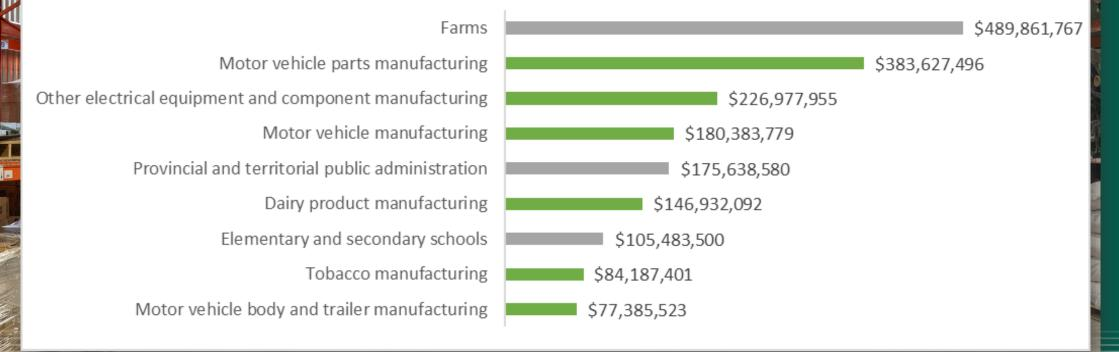
norfolkcounty.ca



Section 1

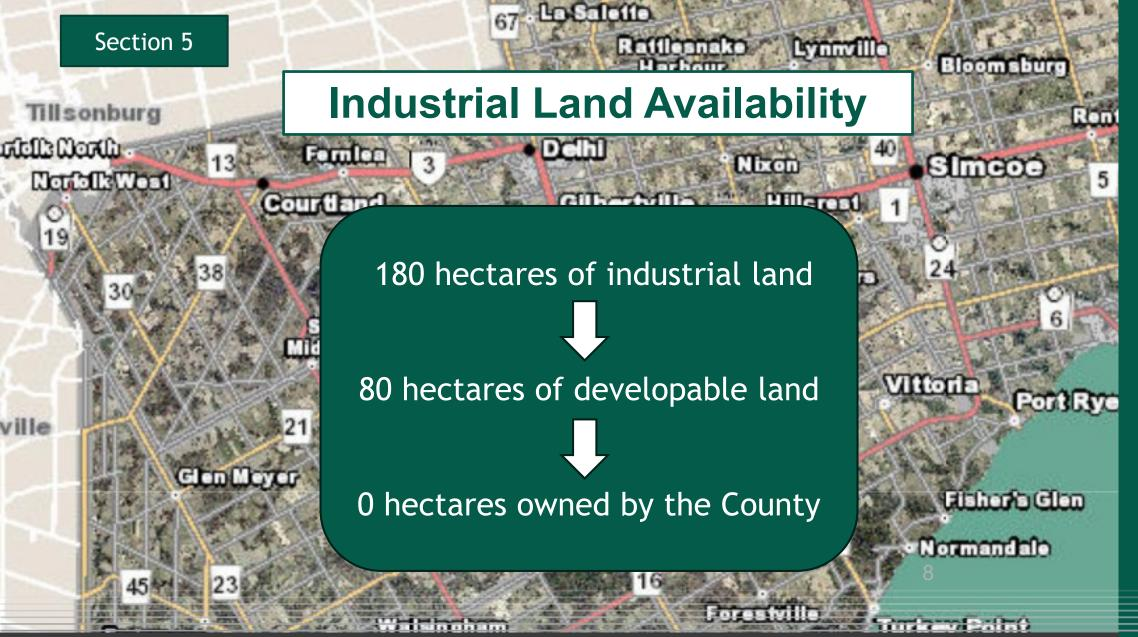
### **DID YOU KNOW?**





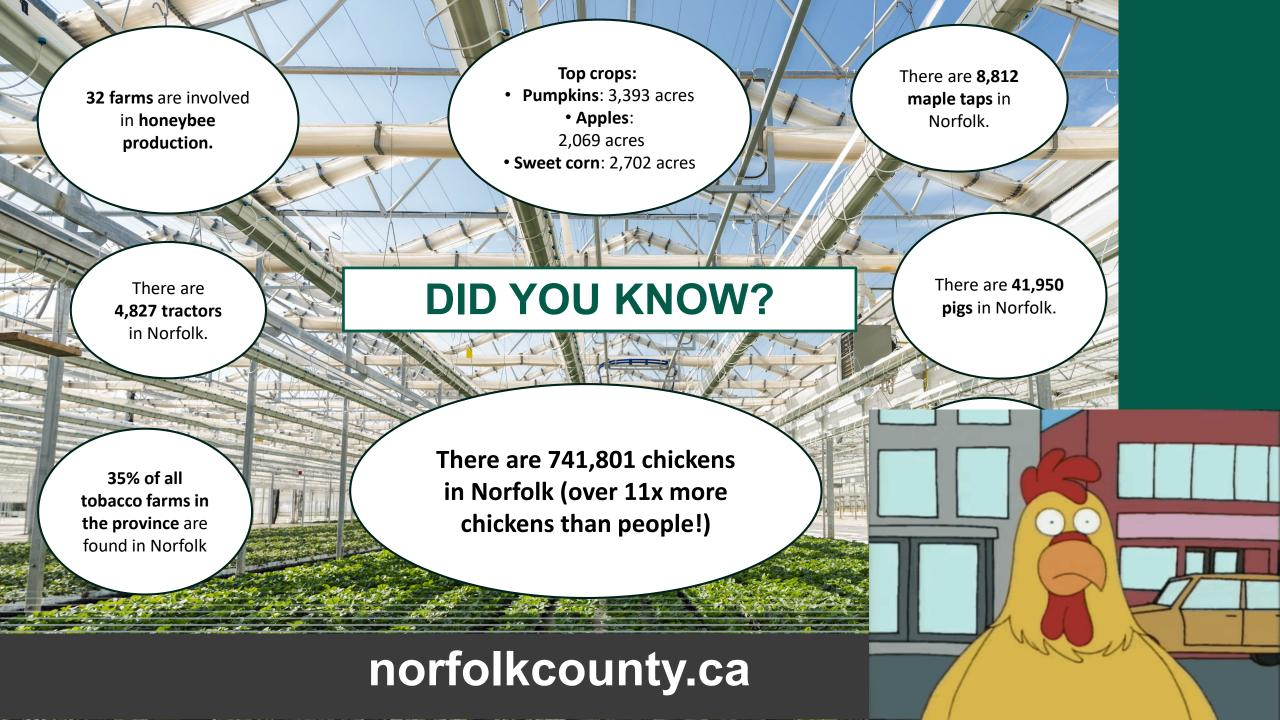






norfolkcounty.ca







norfolkcounty.ca







## **Building Department Update**

- Building Team
- 2. Building Stats
- 3. Permit Turn-around Times (Zoning, Plan Review, Inspections)
- 4. Digital Permit Application Process/Portal/Website
- 5. "How to" videos for permit application process
- 6. Update of "Building Permit Packages"
- 7. Continuous communication and customer service enhancements
- 8. Building Permit Fee Update
- 9. New Building By-law (Early 2024)
- 10. New Building Code March 2024





#### **Building Department Team Chief Building Official Director, Building** Fritz Enzlin Supervisor, Building Mark Van Hee **Building Permit Zoning Building Inspectors Administrators Coordinators** (x9)(x2)Josh Evans (x2)Julia Post Roxanne Lambrecht Lisa Jennings Jodi Pfaff-Schimus Hayley Stobbe **Andrew Johnston** Doug McMillan Tegan Meulemeester Kim Millen Scott Northcott Jonathan Weir Vacant

norfolkcounty.ca



#### **NUMBER OF PERMITS ISSUED**

	2023		2022		2021		2020		2019	
		Running		Running						
	Issued	Total	Issued	Total	Issued	Running Total	Issued	Running Total	Issued	Running Total
Jan	60	60	148	148	61	61	41	41	68	68
Feb	64	124	58	206	108	169	70	111	46	114
Mar	82	206	102	308	211	380	95	206	76	190
Apr	65	271	116	424	132	512	56	262	161	351
May	98	369	101	525	162	674	122	384	176	527
Jun	105	474	114	639	132	806	128	512	137	664
Jul	106	580	93	732	136	942	114	626	182	846
Aug	103	683	133	865	135	1077	103	729	140	986
Sep	84	767	93	958	94	1171	112	841	109	1095
Oct	68	835	122	1080	99	1270	106	947	165	1260
Nov		835	103	1183	109	1379	143	1090	77	1337
Dec		835	47	1230	91	1470	105	1195	87	1424



### **Dwelling Units**

	2023		2022		2021		2020		2019	
	Issued	Running Total								
Jan	7	7	34	34	11	11	9	9	13	13
Feb	8	15	14	48	35	46	27	36	12	25
Mar	9	24	20	68	72	118	31	67	19	44
Apr	7	31	27	95	23	141	50	117	54	98
May	13	44	17	112	21	162	37	154	33	131
Jun	10	54	28	140	27	189	24	178	28	159
Jul	15	69	21	161	20	209	22	200	70	229
Aug	11	80	15	176	24	233	37	237	19	248
Sep	13	93	6	182	21	254	37	274	43	291
Oct	12	105	55	237	28	282	37	311	55	346
Nov		105	28	265	36	318	38	349	10	356
Dec		105	3	268	26	344	85	434	31	387



#### **Construction Value**

	2023		20	22	2021		2020		2019	
	Month Total	Cumulative								
Jan	8,583,202	8,583,202	10,192,800	10,192,800	8,019,131	8,019,131	3,044,036	3,044,036	5,832,198	5,832,198
Feb	18,557,650	27,140,852	7,601,762	17,794,562	11,900,355	19,919,486	6,849,900	9,893,936	4,552,448	10,384,646
Mar	14,759,600	41,900,452	9,527,418	27,321,980	24,546,456	44,485,942	7,858,796	17,752,732	5,922,230	16,306,876
Apr	7,043,030	48,943,482	12,533,827	39,855,807	12,033,205	56,499,147	12,610,900	30,363,632	17,705,130	34,012,006
May	9,843,019	58,786,501	9,106,032	48,961,839	12,751,292	69,250,439	10,349,458	40,713,090	11,974,842	45,986,848
Jun	10,477,399	69,263,900	42,185,369	91,147,208	10,587,071	79,837,510	9,247,671	49,960,761	11,782,542	57,769,390
Jul	50,912,632	120,176,532	10,963,170	102,110,378	11,968,846	91,806,356	13,936,780	63,897,541	18,533,304	76,302,694
Aug	39,722,790	159,899,322	12,985,275	115,095,653	22,078,848	113,885,204	10,322,100	74,219,641	8,834,911	85,137,605
Sep	10,579,886	170,479,208	5,780,548	120,876,201	10,111,854	123,997,058	11,571,850	85,791,491	8,786,845	93,924,450
Oct	12,383,403	182,862,611	23,158,503	144,034,704	17,617,439	141,614,497	11,196,400	96,987,891	19,701,603	113,626,053
Nov		182,862,611	16,638,528	160,673,232	13,404,600	155,019,097	11,732,785	108,720,676	6,225,926	119,851,979
Dec		182,862,611	4,400,580	165,073,812	12,061,330	167,080,427	16,832,750	125,553,426	9,436,000	129,287,979



#### **BUILDING PERMIT TURN AROUND TIME SUMMARY**

7/15/1905	Date Entered to Application deemed complete	Deemed Complete to Zoning Complete	Zoning Complete to Date Issued or Denied	Date Entered to Date Issued
January	18.71	4.10	5.16	33.90
February	26.40	7.67	15.02	54.02
March	16.30	5.72	3.43	34.72
April	13.00	14.48	4.66	36.43
May	17.37	8.59	5.83	35.99
June	26.82	17.58	8.13	51.57
July	18.12	12.31	11.61	19.29
August	22.58	8.68	4.58	38.14
September	34.87	11.06	5.02	62.65
October	8.13	1.83	5.25	15.54
November				
December				
Average	20.23	9.20	6.87	38.23



#### **Building Department Website**

#### https://www.norfolkcounty.ca/business/building-in-norfolk-county

Norfolk County > CityView Portal

#### CityView Portal

Sign In My Shopping Cart (0) Portal Home Search for a Property Portal Help

Welcome to Norfolk County's online portal. Here you can apply for building permits, check the status of an application, request building inspections and submit Bylaw cases, all from the comfort of your home or office.

Please register using the Register link first. After you register, you can login to the portal by clicking on the Sign In link to submit your building permits, check the status of Building permits and Planning applications, and submit Bylaw complaints.



#### **Bylaw Enforcement**

Submit Complaint or Request for Information Status and Fees



#### **Building Department**

Apply for a Building Permit Status and Fees



#### Planning Department

Apply for Planning Application Status and Fees

Personal information submitted through the Norfolk County Online Portal is collected under the authority with the Municipal Freedom of Information and Protection Act, or for the purpose stated on the specific form being submitted through the portal. The information will be used by the Building Department administration for its intended submitted purpose. Questions about the collection of personal information through this portal may be directed to Norfolk County's Information and Privacy Coordinator (50 Colborne Street South, Simcoe ON N3Y 4H3, 519-426-5870 ext. 1261), or the contact names of the form being submitted.

Powered by CityView 🚳





#### How-to video

Watch a playlist of our how-to videos about CityView Portal, an online portal you can use to apply for building permits, check the status of an application, request building inspections and submit Bylaw cases.





#### **Building Permit Application Guidelines:**

#### **Application Requirements**

Depending on the type of **building permit** required, there are several documents that must be included in the application. The Building Permit Packages below include all the documents needed for that type of permit.

#### ▼ Building Permit Application Guidelines

Review the **How-To Guide** for the Building Permit application and Schedules.

In many instances before a building permit application can be processed and a permit issued, there are other approvals from other agencies that are required. These approvals are not administered by the Building Department. Please ensure all required approvals are complete using the <a href="#Applicable-Law Checklist">Applicable Law Checklist</a>

- ACCESSORY BUILDINGS, SHEDS, & GARAGES
- ACCESSORY RESIDENTIAL DWELLING UNITS (ARDU)
- > AGRICULTURAL BUILDINGS
- CAMP FOR THE HOUSING OF WORKERS / BUNKHOUSES
- CIVIC ADDRESSING
- DECKS & PORCHES
- DEMOLITION

- > FACTORY BUILT HOMES & TRAILERS
- > FENCES
- > INDUSTRIAL COMMERCIAL INSTITUTIONAL
- > RESIDENTIAL ADDITIONS, ALTERATIONS, RENOVATIONS
- > RESIDENTIAL BUILDINGS
- > SEPTIC PERMITS —NEW SYSTEMS & REPAIR ALTERATIONS.
- > SIGNS
- SOLAR PANELS
- > STAGES & STRUCTURES
- > SWIMMING POOLS
- > TENTS AND TEMPORARY STRUCTURES
- > WATER, SANITARY AND STORM SEWER CONNECTIONS
- > WOODSTOVES —SOLID FUEL BURNING APPLIANCE
- > 10 or LESS RESIDENTIAL UNITS (BILL 23)





## **Building Department Update**

- 1. Building Team
- 2. Building Stats
- 3. Permit Turn-around Times (Zoning, Plan Review, Inspections)
- 4. Digital Permit Application Process/Portal/Website
- 5. "How to" videos for permit application process
- 6. Update of "Building Permit Packages"
- 7. Continuous communication and customer service enhancements
- 8. Building Permit Fees
- 9. New Building By-law (Early 2024)
- 10. New Building Code March 2024





## **Permit Fees**

- Effective as of July 1, 2023.
- Refer to the user fee by-law for a complete listing of approved fees.
- Per square meter, rates are calculated on the overall square footage of each floor area, garage and deck added together. The overall value is rounded up to the nearest square meter.
- Examples are available on our website.



#### New Building Bylaw 2024





New Building Code......Stay tuned. (March 2024)











## Planning Department Update



### **Site Plan Process**

- □ Conditional Approval
- ☐ 60 Days Turn-around



- □ Site Plan Conditions
  - Prior to Site Plan Agreement
  - Prior to Building Permit
  - Prior to Grading
  - Prior to Construction
  - Prior to Occupancy
  - Prior to Security release
- Modernization of Site Plan Agreement



## Site Plan Approved - 2023





9 Residential

5 Industrial





3 Institutional







30 singles

143 Towns





75 Apartments



## **Planning – Stats**

Measurable Service	2020**	2021**	2022	2023 as of Sept 30
Number of GIS requests*	673	810	830	623
Public GIS Viewer views	40,748	71,216	77,808	62,370
Norfolk GIS Open Data views	124,529	112,484	153,810	123,497
Pre-consultation meetings	80	114	84	65
Number of general email and telephone inquiries***	1,200	1,560	2016	2070
Number of Official Plan & Zoning By-Law Amendments	6	5	11	3
Application				
Number of Official Plan Amendments Applications	2	2	2	2
Number of Zoning By-Law Amendments Applications	26	37	22	16
Number of Consent Applications	62	91	73	39
Number of Minor Variance Applications	44	76	62	57
Number of Site Plan Applications	37	22	21	15
Number of Site Plan Waivers	25	51	61	58
Number of Subdivisions and Condominiums Applications	8	11	8	7
Number Agreement Applications	8	15	16	13
Number of Part Lot Control Applications	3	5	1	2
Number of Telecommunication Tower Applications	7	17	4	1
Number of Deeming Applications	0	4	6	0
Sum of Applications Listed Above:	228	388	287	213

<sup>\*</sup> Does not include planning duties, i.e. planning applications, civic address requests etc.



<sup>\*\*</sup> Data cleanup from previous year submission, numbers reflective of new submissions **only** and not carry over of active/open applications from previous years

<sup>\*\*\*</sup> This does not include any general inquiries sent to individual staff email and/or phone extensions.

## **GROW Norfolk – Municipal Comprehensive Review**



## **Grow Norfolk Themes**



**Efficient and Integrated Growth** 



**Infrastructure Capacity** 



**Fiscal Responsibility** 



**Agricultural and Industrial Operation Support** 



**Natural and Cultural Heritage Preservation** 



**Creative Intensification** 



## **Evaluation Components**







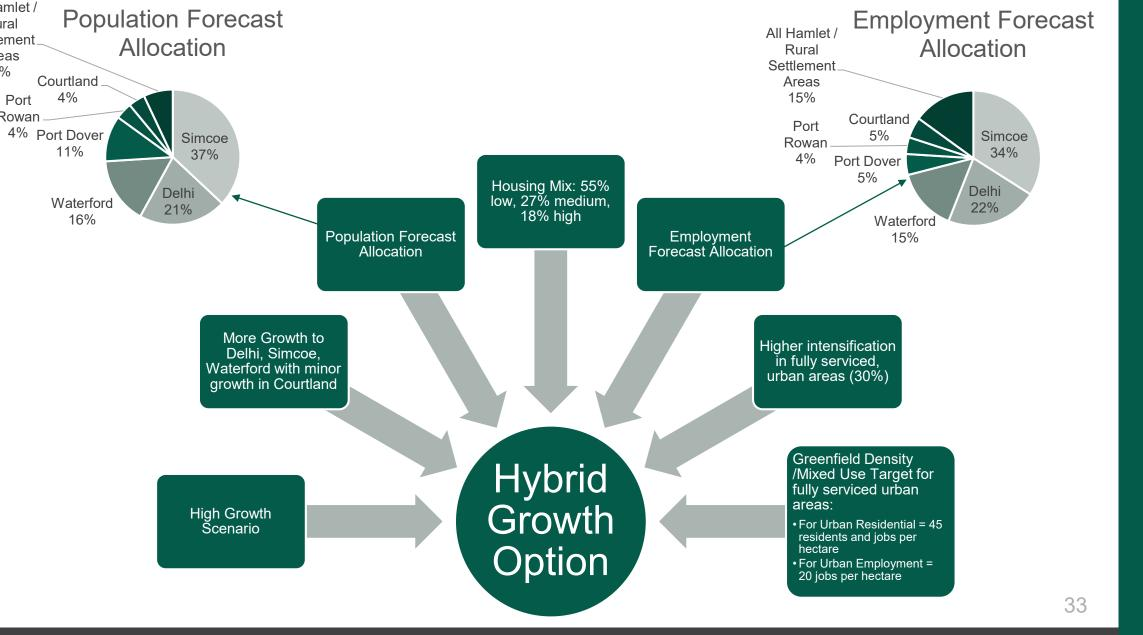










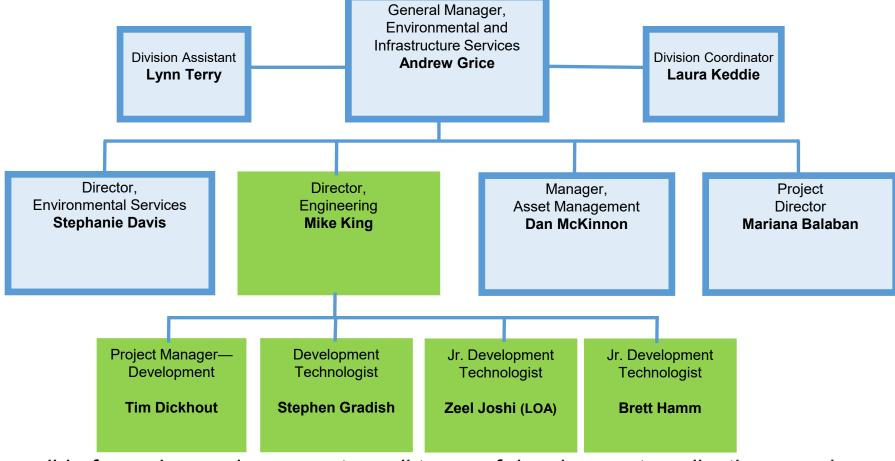




## Development Engineering Update



Development Engineering



Responsible for review and comment on all types of development applications; such as zoning, pre-consultations, site plans, severances, plans of subdivision, lot gradings, etc



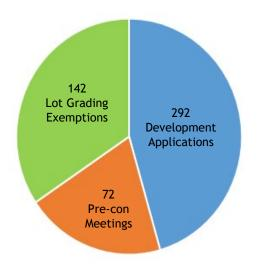
### 2023 Performance

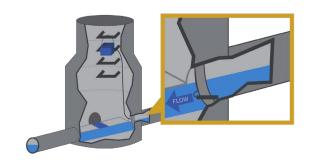
Statistics: To date

- Development Applications 292
- Preconstruction Meetings 72
- Lot Grading Exemptions 142

#### Highlights:

- Recruitment of additional Development Technologist
- Initiated Consultant services for review of larger files to address backlog
- Finalizing Subdivision Assumption Guideline Policy – Q4 2023
- Conducting Sanitary Flow monitoring at Key locations in Waterford and Port Dover to update and calibrate models









## Water and Wastewater Capacity

- Based on current development applications received.
- Current deficiencies in Port Dover and Port Rowan Water Capacity
- Future deficiency in Port Dover Wastewater capacity
- Next Service Monitoring report planned for Q1 2024

System	Simcoe	Port Dover	Waterford	Delhi	Port Rowan			
Drinking Water								
Capacity	10,612	5,400	5,875	6,894	1,700			
Existing Demand	7,362	4,282	1,590	3,722	1,507			
Committed Development	504	115	315	611	52			
Capacity after Committed	2746	1003	3970	2561	141			
Pending Development	1533	2157	401	1094	265			
Capacity after Pending	1213	-1154	2569	1467	-124			
Wastewater								
Capacity	15,400	5,400	2,200	3,182	1,140			
Existing demand	7,282	4,236	1,136	1,275	626			
Committed Development	332	114	226	436	29			
Capacity after Committed	7786	1050	838	1471	486			
Pending Development	1473	1991	390	588	150			
Capacity after Pending	6313	-941	448	883	335			





## Water and Wastewater Capacity Upgrades


- Port Dover Water Treatment Plant Upgrades for 7,600 m<sup>3</sup>/day in progress with substantial completion in Q2 2025.
- Port Rowan Water Treatment Plant 90% design pending, substantial completion date of Q4 2025, capacity of 3,000 m<sup>3</sup>/day
- Port Dover Wastewater Treatment Plant Phase 1 upgrades ready for tender, substantial completion Q1 2026, capacity of 6,100 m<sup>3</sup>/day
- Port Dover Wastewater Treatment Plant Phase 2 upgrade design to initiate in 2025, capacity of 7,500 m<sup>3</sup>/day





## Moving forward beyond 2023

- Municipal scan on development process
- Process mapping of workflow
- Design Criteria update
- Review of Fire flow requirements
- Implementation of design standards for pumping stations
- Update to the Integrated Sustainable Master Plan with the inclusion of:
- ✓ Transportation Master Plan
- ✓ Stormwater Master Plan
- ✓ Stormwater Modelling
- ✓ Identification of current development lands and servicing constraints
- ✓ Significant update to Water and Wastewater Master Plans

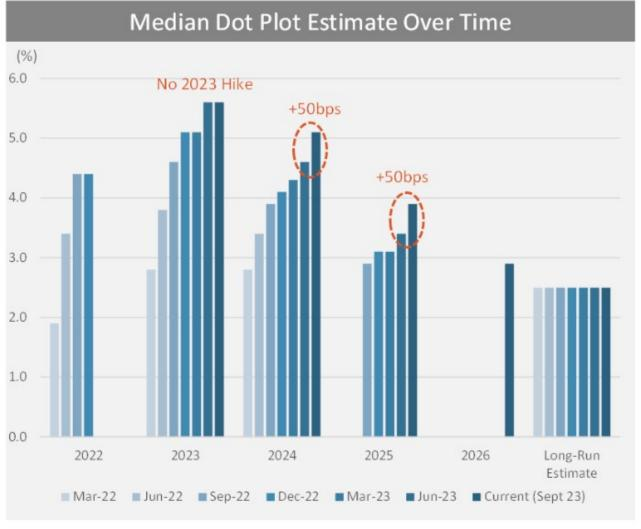






# Development Industry Update





Source: FOMC Summary of Economic Projections.



## **Open Chat & Closing Remarks**

- Any Additional Discussion
- Grow Norfolk- Development E-Newsletter
- 2024 Development Industry Session
- Closing Remarks
- Additional Networking

